

407 - 15216 North Bluff Road

White Rock, BC Canada V4B 0A7

Phone: 604.424.9092

Toll Free: 1.877.352.9158 Fax: 1.877.453.0658

Email: info@microedgeinstruments.com Web: www.microedgeinstruments.com

# SITE-LOG LPC/LPCB

# **Product Specifications**




### **OVERVIEW**

The SITE-LOG LPC-1/LPCB-1 is a 7channel, battery powered, stand alone current DC data logger with storage up to 4 MB of data in non-volatile flash memory. Input current signals can be from sensors, transducers, transmitters or any other common current sources.

Its on-board temperature channel provides environment monitoring and temperature compensation.

Its aluminum enclosure makes it excellent in the harshest industrial environment.

Plug & Play USB port and versatile custom equation simplify communications and engineering unit conversion. 16-bit ADC makes it well suited for science and laboratory applications where precise and accurate measurements are critical.



Simply plug the logger to computer's USB port, and the software automatically recognizes it and handles the configuration, downloading, graph viewing and more...

#### **FEATURES**

#### **High Data Resolution:**

The 16-bit analog-to-digital converter meets most high-resolution requirements.

#### **Large Memory Size:**

The 4-Mega-Byte Memory stores years of measurements.


#### **Programmable Input Ranges:**

One on-board thermistor channel monitors ambient temperature. Seven rangeprogrammable voltage external input channels cover wide measurement requirements.

## **Multiple Communication** Interfaces:

The SITE-LOG data loggers can be accessed via USB, MODEM, or Ethernet connections with auto baud rate of up to 115 kbps.

Its on-board TTL serial port and USB interfaces meet most communication requirements.



## 10-Year Battery Life:

The internal lithium battery provides over 10 years of instantaneous logging operation when sampling at an interval of one minute.


## **Alarm and Excitation Output:**

The SITE-LOG data loggers can log data with the sampling interval as fast as 20 milliseconds, replacing data acquisition devices.

## **Alarm and Excitation Output:**

The SITE-LOG data logger notifies the alarm condition over alarm terminal strips or communication lines. (USB, Serial Port, MODEM)

Excitation control turns on the power of external transmitter/transducer only when the logger is sampling.



## **Rugged Physical Design:**

The rugged aluminum enclosure and coated PCB makes the Site-Log data loggers perfect in the harshest industrial environment.



## **SITEVIEW SOFTWARE FEATURES**

SiteView is a PC based application works with SITE-LOG Series data loggers for downloading, configuration and data analyzing and plotting.

Its user-friendly graphic interface plus powerful functionalities fit both novice and advanced users.

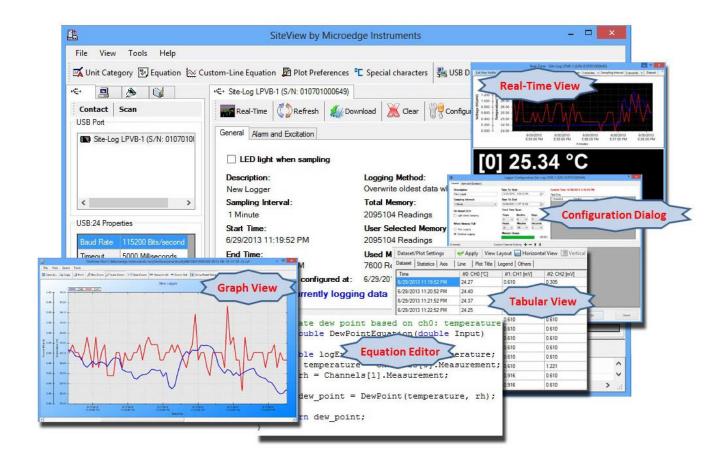
The versatility of custom equation and custom-line equation handle complicated measurement requirements.

#### Features:

- Support USB, Serial port and Ethernet connections for easy local and remote access
- ❖ Fast communication speed up to 115200 bps makes downloading fast Microedge Instruments Inc.
  Toll Free: 1.877.352.9158

407 - 15216 North Bluff Road White Rock, BC, Canada, V4B 0A7 Toll Free: 1.877.352.9158 info@microedgeinstruments.com www.microedgeinstruments.com

- \* Real-time view and chart recording replaces chart recording device
- Custom equation and custom-line equation solves scientific and laboratory algorithm difficulties
- ❖ Zoom in/zoom out, annotation/label of graph functions provide detailed view of data
- ❖ Multiple file loading allows easy data comparison
- Dynamic statistics provides detailed information of current zoomed view
- ❖ Export to CSV, TXT, BMP, JPG, TIF, PNG, GIF file formats.



# **SPECIFICATIONS**

<b>Product Identification</b>					
Product Name	Site-Log				
Model	LPC-1, LPCB-1 (high accuracy)				
Inputs	7 0 7				
Connections	Pluggable terminal block for seven external channels, excitation				
	controls and alarm outputs.				
Channels	One on-board thermistor temperature ( $-40^{\circ}\text{C} \sim 70^{\circ}\text{C}$ , $-40^{\circ}\text{F} \sim$				
	158°F).				
	Seven external Current DC.				
	Software programmable input range selections for each channel:				
	4 ~ 20 mA, 0 ~ 50 mA				
Resolution	0.0018%				
Accuracy	Thermistor channel: $\pm -0.2$ °C(0°C ~ 70°C, 32°F ~ 158°F)				
	Current channels:				
	LPC-1 4 – 20mA channel:				
	+/- 0.15% FSR @ 25°C				
	LPC-1 50mA channel:				
	+/- 0.15% @ 25°C from 2.5 – 50 mA				
	+/- 0.5% @ 25°C from 0 – 2.5 mA				
	LPCB-1 current channel: +/- 0.1% FSR @ 25°C				
Load Resistor	12 Ohms				
Over-current protection	+/- 100 mA				
Alarms					
Channel Alarms	Two editable alarm thresholds per channel.				
Alarm Outputs	ALARM1 & A2/EXT terminal strips can be configured as alarm				
	outputs.				
	Alarm-On: MOSFET(N-Channel) switch on.				
	Alarm-Off: MOSFET(N-Channel) switch off.				
	Max Power: 200mA @ 24VDC.				
	With purchase of SiteView software, the Site-Log can report alarm				
Alarm On Dalays	status to host PC via USB, Modem or Ethernet Device Server.				
Alarm-On Delay: Alarm Indicator	Programmable 0 - 10 minutes delay with 1-minute increments.  On-board LED lights in red when in alarm condition.				
On-board Memory	Oil-board LED lights in fed when in alarm condition.				
Capacity	4 Mega bytes (2 Mega measurements).				
Data Retention	Over 20 years.				
Sampling & Logging	Over 20 years.				
Sampling & Logging Sampling Interval	20 milliseconds to 12 hours user selectable <sup>[1]</sup>				
Logging Mode	Stop recording or FIFO when memory is full.				
Logging Node  Logging Activation	Programmable instant, start delay or field push-button activation.				
Communications	1 Togrammable mistant, start delay of field push-button activation.				
Interface	USB(USB cable included).				
IIICHACC	AUX(RJ11) for direct TTL level communications.				
	With purchase of DeviceServer Kit, the Site-Log logger can be				
	connected to Ethernet for remote access.				
	connected to Ethernet for remote access.				

Baud Rate	Auto-detect baud rate from 2400 to 115200 bps on both USB and			
	AUX ports.			
Battery				
Power	Built-in 3.6V Lithium Battery.			
Life Cycle	10 years based on 1 minute sampling interval.			
Software				
SiteView [2]	Configuration, downloading, plotting, real-time view, custom			
	calibration and custom equation.			
Software Requirements	Computer with 1.0 GHz or faster processor			
_	256 MB Memory or higher			
	1.0 GB of available hard-drive space or higher			
	Windows XP with SP2 or later, Vista, Window 7			
	At least one USB port or one COM port			
Physical				
Material	Aluminum enclosure.			
PCB Treatment	Conformal coating.			
Dimension	88 X 64.2 X 24 mm (3.46 X 2.53 X 0.95 inches)			
Weight	200g.			
Mounting	Probe/Wall-mount holes for hanging/mounting.			
Others				
LED Indicator	Tri-Color LED: (can be disabled for power saving)			
	Normal Sampling: green when sampling			
	Alarm: red when sampling			
	Low Battery: amber when sampling.			
<b>Excitation Control</b>	A2/EXT terminal strip can be configured as excitation control			
	output for driving the power of connected devices.			
	Warm-up delay Interval settings: 10 to 240 seconds with 10-			
	second increments.			
Operating Environment	$-40 \sim +70$ °C ( $-40$ °F $\sim 158$ °F), 0 $\sim 95$ %RH non-condensing.			
Clock Accuracy	+/- 1 minute per month.			
Approvals	CE, FCC			

<sup>[1]:</sup> Maximum enabled channel: 1 for 20ms interval, 2 for 30ms, 8 for 40ms or bigger interval. External power supply required if the sampling interval is less than five seconds.

# **LOGGING CAPACITY TABLE**

Sampling Interval	Enabled Channel	Logging Capacity	Sampling Interval	Enabled Channel	Logging Capacity
1 minute	1	3.98 years	1 second	1	24 days
1 minute	2	727 days	1 second	2	12 days
1 minute	8	181 days	1 second	8	3 days
10 seconds	1	242 days	100 ms	1	58 hours
10 seconds	2	121 days	100 ms	2	29 hours
10 seconds	8	30 days	100 ms	8	7.2 hours

<sup>[2]:</sup> Sold separately.